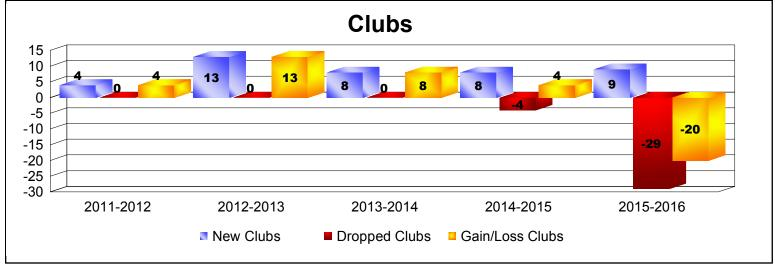
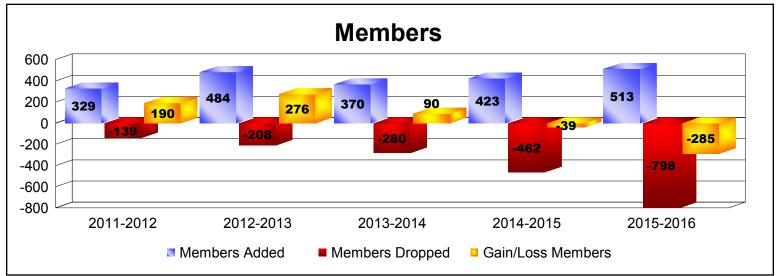
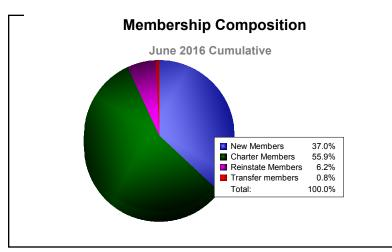
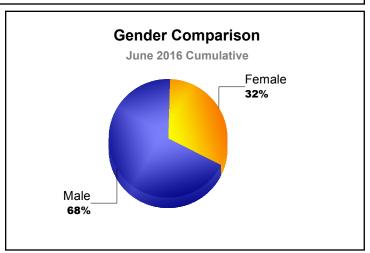
District 322C4 As of June 2016 Cumulative

Year	New Clubs	Dropped Clubs	Gain/ Loss Clubs	New Members	Charter Members	Reinstate Members	Transfer Members	Total Member Added	Total Members Dropped	Gain/ Loss Members
2011-2012	4	0	4	188	109	26	6	329	-139	190
2012-2013	13	0	13	185	272	23	4	484	-208	276
2013-2014	8	0	8	151	205	6	8	370	-280	90
2014-2015	8	-4	4	226	184	9	4	423	-462	-39
2015-2016	9	-29	-20	190	287	32	4	513	-798	-285
Average	8	-7	2	188	211	19	5	424	-377	46









MBR0065 Page 1 of 1 9/15/2016 10:45:01AM